

Introduction

The Ooma Safety Phone is a small speaker phone that can be worn or kept by your side all day.

Since the Safety Phone is a fully-working speaker phone capable of two-way communication, you can use it to make and receive calls anywhere within the range of your home Ooma system.

Comfortable to wear and programmable with up to two speed dial numbers, the Safety Phone gives you the peace of mind that your caretaker and loved ones are just a button press away. The Safety Phone can effectively support your independent lifestyle.

Important Information About the Safety Phone

Carefully read and follow the instructions in this Quick Start Guide, which may also be viewed

http://www.ooma.com/support/documentation

Do not use the Safety Phone if you cannot understand and follow the instructions.

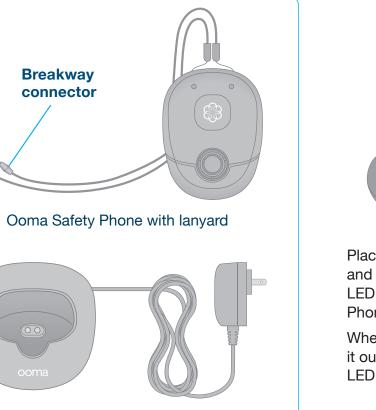
- Use of the Safety Phone requires high-speed Internet access and the Ooma Telo device. The Safety Phone will not work if either the Internet or Ooma Telo are not functioning properly.
- The Safety Phone is intended for indoor use with a range of up to 50 meters (164 feet) from the Ooma Telo. This range may vary based on factors such as home construction and other electrical devices and appliances being used in the home.
- The battery in the Safety Phone is not replaceable. The expected lifetime of the battery is two years, but may vary based on usage.
- Do not use the Safety Phone if you have an implanted cardiac pacemaker.



WARNING: To avoid injury, please review the Important Safety Information section on page 11 before using the Safety Phone.

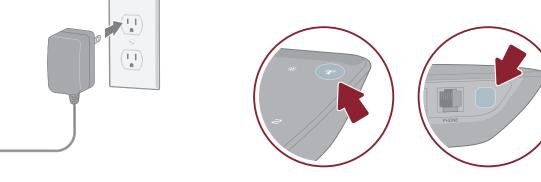
Package Contents

Charging cradle with AC adapter



Step 1 Charge Phone

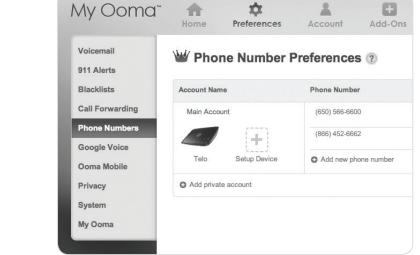
Step 2 Register Phone



Place the Safety Phone on the charging cradle Press and hold the **PAGE** button on your Ooma and charge for a few minutes until the status device for three seconds to activate registration LED turns purple and you start to hear the Safety mode. Phone play two short beeps periodically. The Safety Phone will now register with your

When you are ready to register the phone, take Ooma system. When the registration process it out of the cradle and put it back in. The status is successful, you will hear a long beep. LED will start to blink red and blue.

Continue to charge the Safety Phone for at least three hours until the status LED lights up solid blue.

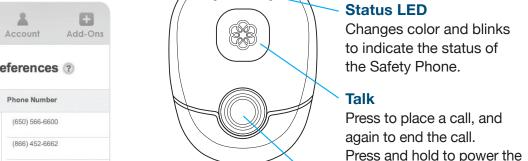


Finish the installation process by going to:

http://my.ooma.com/devices

Here you will be able to program the two speed dial buttons.

Step 3 Program Speed Dial Online



Volume Up

Speaker

Microphone

Press to increase earpiece or ringer volume.

Safety Phone on or off.

Press to decrease earpiece or ringer volume.

Speed Dial Buttons

Quick Reference Guide Operation Instructions

> Powering the Safety Phone on or off To power the phone on or off, press and hold the **TALK** button until you hear three short beeps.

 Making an outgoing call Outgoing calls can be placed to either of the two

pre-programmed speed dial buttons. Press the appropriate button to call the programmed number.

Answering a call

Answer incoming calls by pressing the **TALK** button.

Ending a call

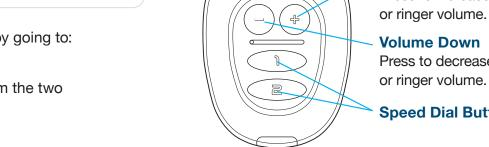
To end a call, press the **TALK** button again while on a call. You can also end a call by putting the Safety Phone back onto the charging cradle.

Adjusting the volume

The speaker volume can be adjusted up by pressing the **VOLUME UP** or **VOLUME DOWN** button during a call. Use the same buttons to adjust the ringer volume when the phone is in idle mode.

Registering to a new base unit

Register the Safety Phone to a different base unit by pressing and holding the **VOLUME UP** and **VOLUME DOWN** buttons at the same time until the status LED toggles between red and blue.



LED Indicators

The status LED on the Ooma Safety Phone can communicate information about the connection and battery status of the device. The table below shows the different indicator patterns that the phone uses:

Purple	Steady	Phone is unregistered
	Flashing	Phone is registered, but it cannot connect to your Ooma system (searching or out of range)
Blue	Steady	Phone is seated in the charging cradle and fully charged.
	Long flashing	Phone is in idle mode and not charging.
	Double flashing	Phone is on and connected to a phone call.
	Continuously flashing	Phone is ringing.
Red	Steady	Phone is charging on its cradle.
	Flashing	Battery is low and the phone needs to be returned to its charging cradle.
	Double flashing	Phone is in use and the battery is low.
	Triple flashing	Phone is powering off.
Red/Blue	Toggling	Phone is in registration mode.

Audio Indicators

The Ooma Safety Phone also uses audio indicators to communicate changes in the device status. See below for a table of audio prompts:

Long beep	The phone has successfully registered to your Ooma system.	inten Read
Two short beeps	Battery is low and the phone must be returned to charging cradle.	using
Three short beeps	The phone is on but the signal is weak. Phone is powering on / off.	• This

Need Assistance?

Online knowledgebase: www.ooma.com/suppor User manuals: www.ooma.com/userguide Community forum: forums.ooma.com Live customer care: 1-888-711-6662 (US)

Phone or other property. The Safety Phone and its accessories must be operated only for its ended use and not for any other purposes. ad all the safety information below before ng the Ooma Safety Phone.

Check out these resources for troubleshooting quides or additional help:

1-866-929-6662 (Canada)

Important Safety Information

WARNING: Failure to follow these safety instructions could result in fire, electric shock. or other injuries, or damage to the Ooma Safety

- his product contains a non-replaceable lithiumion battery. There is risk of explosion, fire, burn or from lightning. leaking which can be caused by improper charging. DO NOT use this product to report a gas leak in the shorting of the battery, or other misuse. Always vicinity of the leak. use the charger provided with the product. DO NOT attempt to disassemble, replace, or cardiac pacemaker. otherwise attempt to access the battery.
- This unit is NOT waterproof. DO NOT expose this product to water, rain, moisture, other liquids (alcohol, etc.) or submerse in water or other liquids for any reason. DO NOT bath or shower while wearing or using this product.
- DO NOT bath or shower while wearing or using this product. DO NOT use this product near water, for

What this Warranty Covers. Ooma agrees to provide a limited warranty to the example, near a wash bowl, kitchen sink or laundry holder of a valid proof of purchase ("Consumer" or "vou") that the Ooma Safety tub, in a wet basement or near a swimming pool.

Objects worn around the neck may pose a risk of United States of America or Canada. injury, including strangulation. Use the lanyard with What Ooma Will Do. During the warranty period. Ooma or its authorized service caution. DO NOT attempt to disable the break-away representative will repair or replace, at its option, without charge, a Product which is found to be materially defective in materials or workmanship and returned to feature on the lanyard as this may increase the risk Ooma, Ooma, at its option, may use new or refurbished replacement parts to of injury. Keep the lanyard away from children. repair the Product, or may replace the Product with a new or refurbished product having the same or similar function.

Limited Warranty

data or inability to communicate.

illeaible: or (g) any Product purchased, used, serviced, or shipped for repair from

of purchase: or (h) any indirect or consequential harm caused as a result of any

defect or failure of the Product to properly operate, including without limitation los

outside the United States or Canada, or that is returned without a valid proof

- Avoid using this product during an electrical storm. How Long this Warranty Lasts. This limited warranty shall expire one (1) year from the date of the Product purchase. Replacement or refurbished parts and There may be a remote risk of electric shock products are warranted for the original Product warranty period. This warranty terminates if you sell or transfer your Product.
- has been subjected to misuse, accident, shipping or other physical damage, DO NOT use this product if you have an implanted improper installation, abnormal operation or handling that is contrary to operation

Returned products that are determined not to be materially defective will be subject to a handling fee. If you disagree with any of our decisions with respect to Phone contained in this package ("Product") is free from material defects in warranty service, you have the right to contest that decision as permitted under material and workmanship, subject to the exclusions noted below. This limited applicable laws and regulations. warranty extends only to the Consumer for Products purchased and used in the How State Law Applies. This limited warranty gives you specific legal rights. You

may also have other rights which vary from state to state. Warranty Disclaimer and Limitation on Liability. THIS WARRANTY IS THE COMPLETE AND EXCLUSIVE WARRANTY AGREEMENT FOR THE OOMA SAFETY PHONE BETWEEN YOU AND OOMA. NO ONE IS AUTHORIZED T

PRODUCTS. WHETHER EXPRESS. IMPLIED. STATUTORY OR OTHERWISE INCLUDING WITHOUT LIMITATION, COURSE OF DEALING, TRADE USAGE OR PRACTICE OR THE WARRANTIES OF MERCHANTABILITY, FITNESS FOR A PARTICULAR PURPOSE, TITLE, OR NON-INFRINGEMENT OF THIRD What this Warranty Excludes. This limited warranty does not cover: (a) the cost PARTY RIGHTS. MOREOVER, OOMA SHALL NOT BE LIABLE FOR INDIRECT of shipping and handling for returned and replacement products, or damage or INCIDENTAL, SPECIAL, EXEMPLARY, PUNITIVE, OR CONSEQUENTIAL loss during shipment for warranty service; or (b) any software (which is governed DAMAGES OF ANY NATURE ARISING OUT OF OR IN CONNECTION WITH, THE exclusively by the licensing terms of such software); or (c) any Product that LIMITED WARRANTY OR THE USE OR PERFORMANCE OF ANY PRODUCT WHETHER BASED ON CONTRACT OR TORT, INCLUDING NEGLIGENCE. OR ANY OTHER LEGAL THEORY, EVEN IF WE HAVE BEEN ADVISED OF THE instructions, neglect, acts of god, inundation, fire, water or other liquid intrusion, o POSSIBILITY OF SUCH DAMAGES. THE TOTAL AGGREGATE LIABILITY BY force majeure; or (d) any Product that has been damaged due to repair, alteration. OOMA FOR DAMAGES OF ANY NATURE. REGARDLESS OF FORM, ACTION OR or modification by anyone other than an authorized service representative of FORESEEABILITY, SHALL IN NO EVENT EXCEED THE AMOUNT PAID BY YOU Ooma; or (e) any Product to the extent that the problem experienced is caused TO US FOR THE OOMA SAFETY PHONE UPON WHICH LIABILITY IS BASED. by signal conditions, network reliability or cable or antenna systems; or (f) any SOME STATES AND/ OR COUNTRIES DO NOT ALLOW LIMITATIONS ON Product whose identifying information has been removed, altered or rendered HOW LONG AN IMPLIED WARRANTY LASTS, AND/OR DO NOT ALLOW THE

How to Get Warranty Service. To obtain warranty service. call Customer Disclaimer of Liability and Indemnification: YOU UNDERSTAND AND Support toll-free at 1-888-711-6662 (USA) or 1-866-929-6662 (Canada) for detailed AGREE THAT OOMA IS NOT RESPONSIBLE, AND DISCLAIMS ALL LIABILITY information, including instructions on how and where to return your Product and FOR, RELATED TO, OR ARISING OUT OF, YOUR FAILURE TO (I) CHARGE on any applicable costs associated with a repair, replacement or exchange. You THE OOMA SAFETY PHONE. (II) REGISTER THE OOMA SAFETY PHONE may be required to provide proof of purchase before obtaining warranty service, (III) ENTER IN THE CORRECT INFORMATION WHILE PROGRAMMING and it is your sole responsibility to maintain such proof (e.g., a sales receipt).

THE OOMA SAFETY PHONE ONLINE, OR (IV) TEST THE FUNCTION AND Compliance Information RANGE OF THE OOMA SAFETY PHONE AND THE OOMA SERVICES. WE

DO NOT HAVE ANY CONTROL OVER WHETHER, OR THE MANNER IN

ALL RESPONSIBILITY FOR THE ABILITY OF THE OOMA SAFETY PHONE TO

ROUTE CALLS IS INCORRECT OR YIELDS AN ERRONEOUS RESULT. WE DO

NOT HAVE ANY CONTROL OVER THE ACTIONS OR OMISSIONS OF YOUR

ALERT CONTACTS (AS PROGRAMMED BY YOU UPON REGISTRATION OR

THEREAFTER), OR THE INTERNET CONNECTION OR MOBIL F TELEPHONE

OOMA NOR ITS OFFICERS OR EMPLOYEES MAY BE HELD LIABLE FOR AN

CLAIM, DAMAGE, OR LOSS, AND YOU HEREBY WAIVE ANY AND ALL SUCH

TO YOU IN CONNECTION WITH THE OOMA SAFETY PHONE OR SERVICES

COSTS, AND EXPENSES (INCLUDING, WITHOUT LIMITATION, ATTORNEYS

THE ABSENCE FAILURE OR OUTAGE OF THE OOMA SAFETY PHONE OR

OOMA SERVICE, INCLUDING 911 DIALING AND 911 ALERTS, INCORRECTLY

ROUTED 911 DIALING CALLS AND INCORRECTLY ROUTED ALERT EMAILS OR

TEXT MESSAGES, INCORRECTLY ENTERED EMAIL ADDRESSES OR MOBIL E

OF ANY USER OF THE OOMA SAFETY PHONE TO BE ABLE TO USE OOMA

PERSONNEL IF YOU ARE NOT COMFORTABLE WITH THE LIMITATIONS OF

THE 911 DIALING SERVICE, YOU SHOULD HAVE AN ALTERNATIVE MEANS.

THE OOMA SAFETY PHONE.

OF ACCESSING TRADITIONAL 911 SERVICES, IF YOU ARE NOT COMFORTABLE

SERVICE, 911 DIALING, 911 ALERTS, OR ACCESS EMERGENCY SERVICE

FROM ANY AND ALL CLAIMS, LOSSES, DAMAGES, FINES, PENALTIES.

FEES) BY, OR ON BEHALF OF, YOU OR ANY THIRD PARTY RELATING TO

Any changes or modifications to this product not expressly approved by the manufacturer or other party responsible for compliance could void your authority WHICH, CALLS USING OUR 911 DIALING SERVICE ARE ANSWERED OF to operate this product. ADDRESSED BY ANY EMERGENCY RESPONSE CENTER, WE DISCLAIM

This device complies with part 15 of the FCC rules. Operation is subject to the THE EMERGENCY RESPONSE CENTER AND THE NATIONAL EMERGENCY This device must accept any interference received, including interference that may 911 CALLS TO EMERGENCY RESPONSE CENTERS AND TO A NATIONAL cause undesired operation. Privacy of communications may not be ensured when EMERGENCY CALLING CENTER, WE DISCLAIM ANY AND ALL LIABILITY OR RESPONSIBILITY IN THE EVENT SUCH THIRD PARTY DATA USED TO

FCC PART 15.105(b): Note: This equipment has been tested and found to comply with the limits for a Class B digital device, pursuant to part 15 of the FCC Rules. These limits are designed to provide reasonable protection against harmful interference in a residential installation. This equipment generates, uses and CARRIER SERVICES UTILIZED BY YOU OR YOUR ALERT CONTACTS. NEITHER can radiate radio frequency energy and, if not installed and used in accordance with the instructions, may cause harmful interference to radio communications. However, there is no guarantee that interference will not occur in a particular CLAIMS OR CAUSES OF ACTION, ARISING FROM OR RELATING TO OUR 91 installation. If this equipment does cause harmful interference to radio or DIALING SERVICES, YOU SHALL DEFEND, INDEMNIEY AND HOLD HARMLES: OOMA, ITS OFFICERS, DIRECTORS, EMPLOYEES, AFFILIATES, AGENTS, AND television reception, which can be determined by turning the equipment off and ASSIGNS AND ANY OTHER SERVICE PROVIDER WHO FURNISHES SERVICES on, the user is encouraged to try to correct the interference by one or more of the following measures:

TELEPHONE NUMBERS FOR THE ALERT CONTACTS. AND/OR THE INABILITY

• The base must be placed to allow a minimum of 20 cm (8 inches) between the

WITH THE LIMITATIONS OF THE OOMA SAFETY PHONE, OOMA SERVICE, 917 The base must not be collocated or operated in conjunction with any other DIALING, OR 911 ALERTS SERVICE, YOU SHOULD NOT ENABLE AND/OR USE

CONNECT TO AN EMERGENCY RESPONSE CENTER, THE CONDUCT OF

following two conditions: (1) This device may not cause harmful interference, and (2) using this phone.

- · Reorient or relocate the receiving antenna.
- Increase the separation between the equipment and receiver.
- · Connect the equipment into an outlet on a circuit different from that to which the receiver is connected.
- Consult the dealer or an experienced radio/TV technician for help.

This product complies with FCC radiation exposure limits under the following conditions:

- antenna and all persons during normal operation.
- antenna or transmitter.

guidelines when used with any belt clip, carrying case, or other accessory supplied with this product. (All necessary accessories are included in the package; any additional or optional accessories are not required for compliance with the guidelines.) Third party accessories (unless approved by the manufacturer) should be avoided as these might not comply with FCC RF exposure quidelines.

The phone is designed for body-worn operation and meets FCC RF exposure

Industry Canada (I.C.) Notice

Terminal equipment

NOTICE: This equipment meets the applicable Industry Canada Terminal Equipment Technical Specifications. This is confirmed by the registration number. The abbreviation IC before the registration number signifies that registration was performed based on a Declaration of Conformity indicating that Industry Canada technical specifications were met. It does not imply that Industry Canada approved the equipment.

The term IC before the radio certification number only signifies that Industry Canada technical specifications were met. Operation is subject to the following two conditions: (1) this device may not cause interference, and (2) this device must accept any interference, including interference that may cause undesired operation of the device. "Privacy of communications may not be ensured when using this telephone".

IC Number: 1135B-80949600

© 2014 Ooma, Inc. All rights reserved. Reproduction in whole or in part without written permission is prohibited. Ooma, the Ooma logo, Ooma Telo, Ooma Safety Phone and all other Ooma company, product and service names and slogans are trademarks of Ooma, Inc. All other product, service or brand names are the property of their respective owners. Patent pending

MAKE MODIFICATIONS TO THIS LIMITED WARRANTY AND YOU SHOULD

NOT BELY ON ANY SLICH MODIFICATION. OOMA RESERVES THE RIGHT T

CHANGE ITS LIMITED WARRANTY WITHOUT PRIOR NOTICE FOR FUTURE

SALES, OOMA DISCLAIMS ALL OTHER WARRANTIES WITH RESPECT TO I

EXCLUSION OR LIMITATION OF INCIDENTAL OR CONSEQUENTIAL DAMAGES

SO THE ABOVE LIMITATIONS AND/OR EXCLUSIONS MAY NOT APPLY TO

YOU. IF SUCH IS THE CASE, TO THE EXTENT PERMITTED BY APPLICABLE

I AW OOMA LIMITS THE DURATION OF ANY IMPLIED WARRANTIES TO THE

DURATION OF THIS EXPRESS LIMITED WARRANTY.